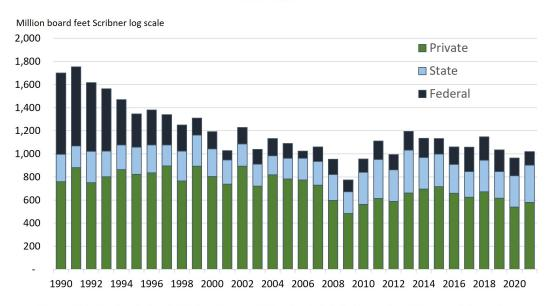
# **IDAHO'S FOREST PRODUCTS INDUSTRY 2021**

### TIMBER HARVEST

Idaho Timber Harvest by Ownership



billion board feet +6% from 2020

**57%** from **Private** lands

32% from State lands

11% from Federal lands

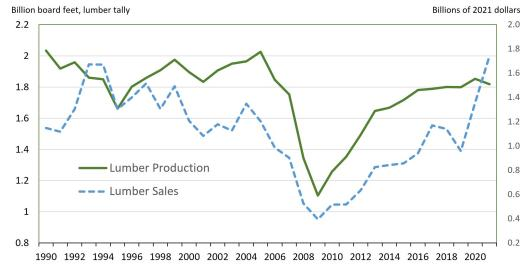
Sources: Idaho Department of Lands, U.S. Forest Service, U.S. Department of Interior, Bureau of Land Management, Bureau of Indian Affairs, and UM Bureau of Business and Economic Research

## **LUMBER PRODUCTION AND SALES**

1.8 billion board feet of Lumber produced

\$1.74 billion of Lumber sales

+50% from 2020 (due to 53% increase in average price from 2020) Idaho Lumber Production and Sales



Sources: Policy Analysis Group University of Idaho; Western Wood Products Association



Idaho Forest, Wildlife and Range Experiment Station Moscow, Idaho

DIRECTOR Dennis R. Becker, Ph.D. This publication issued as contribution No. 1097 of the Idaho Forest, Wildlife and Range Experiment Station

Station Bulletin 112 | November 2022

# **IDAHO'S FOREST PRODUCTS INDUSTRY 2021**

## **ECONOMIC CONTRIBUTIONS**

#### **DIRECT EFFECTS**

initial spending by FPI businesses for

- Forest Management (foresters)
- Harvest Operations (loggers)
- Wood Products, Paper, and Furniture Manufacturing (mill workers)

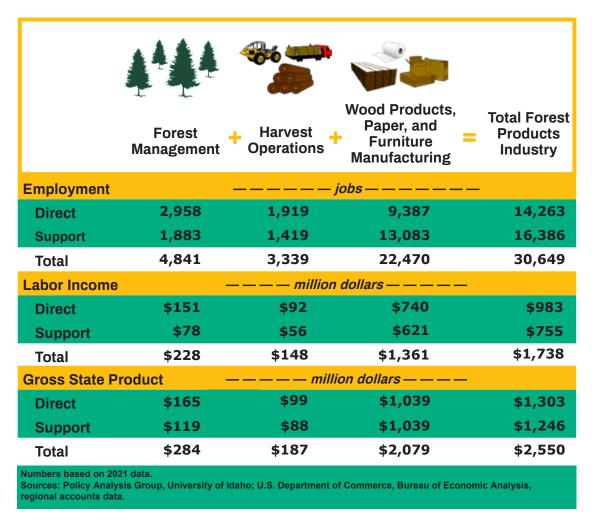


#### SUPPORT EFFECTS

additional spending by FPI businesses for supplies and by FPI workers, for example

- Harvesting equipment
- Mill equipment
- Home sales to workers
- Food for workers' families

# \$2.5 Billion to Idaho's Gross State Product More than 30,500 jobs



Each Million
Board Feet of
Timber Harvested
in Idaho
Provides

30
Jobs

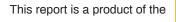
14 direct jobs
plus
16 support jobs

# REPORT CONTRIBUTORS:

Greg Alward, Ph.D., Senior Researcher

Greg Latta, Ph.D., Director

Electronic copies available at: www.uidaho.edu/cnr/policy-analysis-group/research/forest-products-industry-reports



Policy Analysis Group College of Natural Resources University of Idaho Moscow ID 83844-1134 208.885.5776 pag@uidaho.edu

